

Kinwa Bluesky, Senior Manager of Indigenous Initiatives Kate Buium, Knowledge Broker









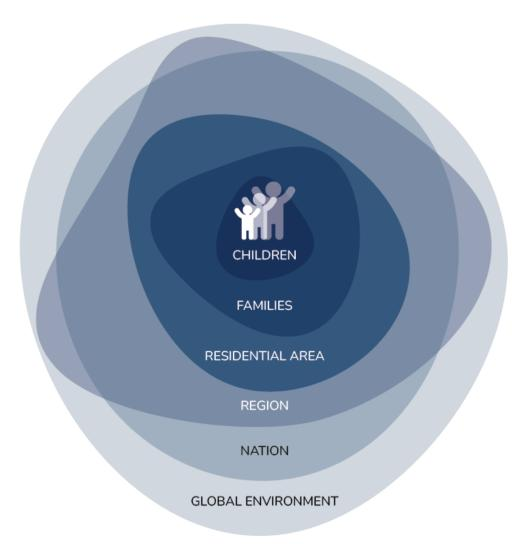
Our work takes place on the traditional, ancestral, unceded territory of the xwməθkwəýəm (Musqueam) people

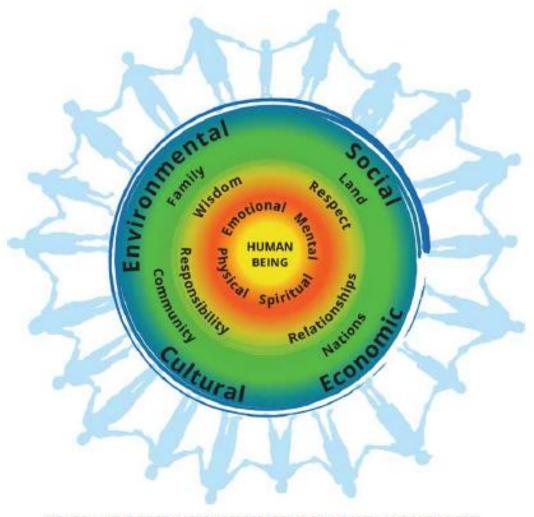


#### Outline

- About HELP & Child Development Monitoring System
- Data trends for BC children
- How to request data for First Nations, Inuit & Métis children

### Contexts Influencing Child Development















## Early Years Matter







### Child Development Monitoring System

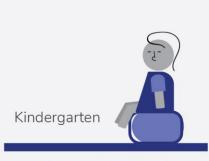


Toddler Development
Instrument

1,500
Surveys from
6 communities

Early experiences and contexts

Parent & Caregiver Questionnaire



CHEQ
Childhood Experiences
Questionnaire

18,340 Surveys from 30 districts

Early experiences and contexts

Parent & Caregiver Questionnaire



**EDi** 

Early Development Instrument

342,585
Surveys and
8 Waves of provincial data

Skills and competencies

Teacher Questionnaire



**MDi** 

Middle Years Development Instrument

259,571 Surveys across 52 districts

Well-being and assets

Student Questionnaire



YDi

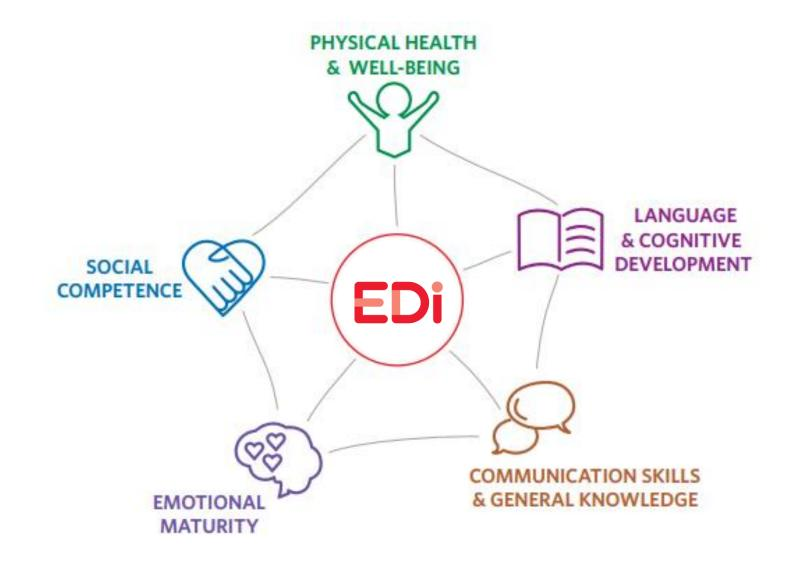
Youth Development Instrument

26,500 Surveys across 32 school districts

Well-being and assets

Student Ouestionnaire

### Early Development Instrument (EDI)







#### Population vs. Individual Monitoring

Individual assessments

Population-level monitoring

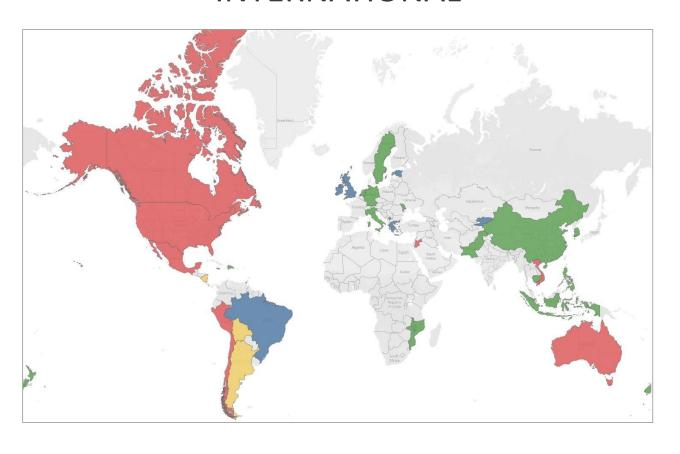
The EDI is **not** a teacher or school evaluation.



#### **CANADA**

#### 12 of 13 1,393,531 Completed EDIs Provinces & territories The EDI information collected for Canadian provinces and territories EDI has been implemented in five-year-old children in Canada since 2004

#### **INTERNATIONAL**

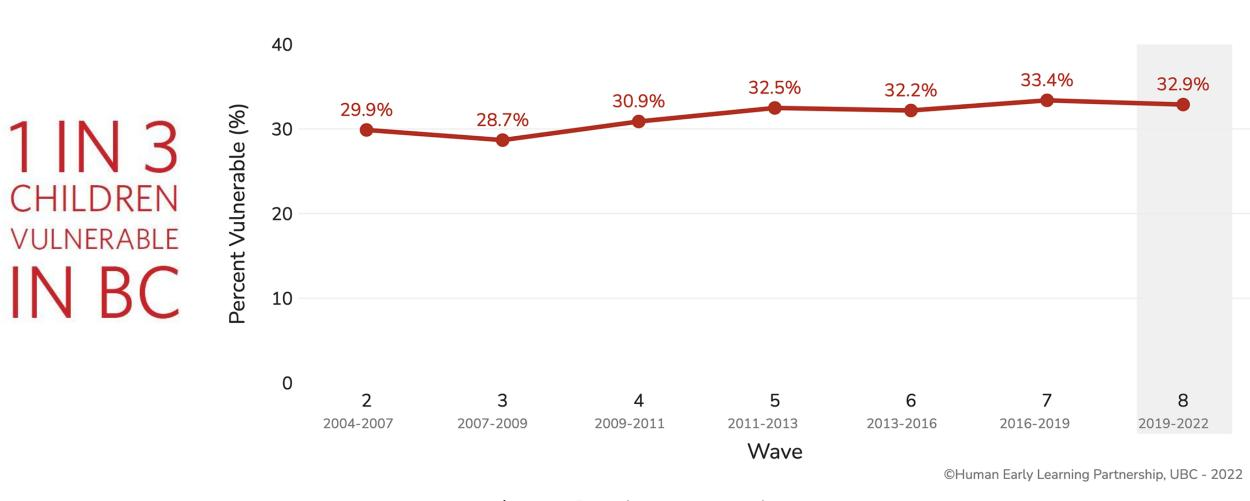


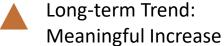


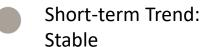


#### BC Overall Vulnerability, Over Time, Wave 2 – Wave 8



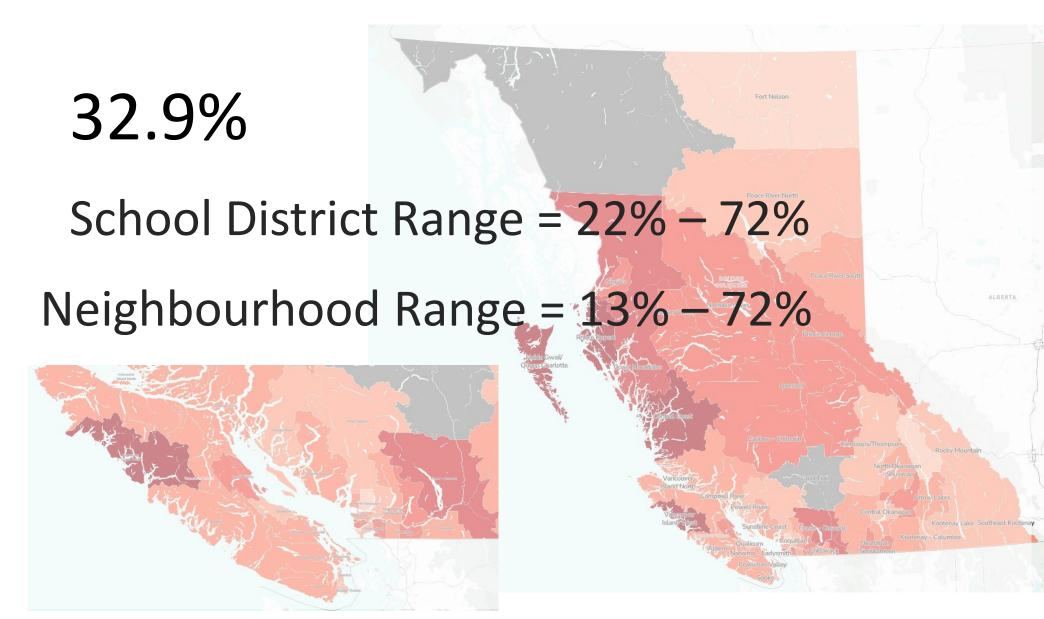






#### Overall Vulnerability, BC School Districts: Wave 8

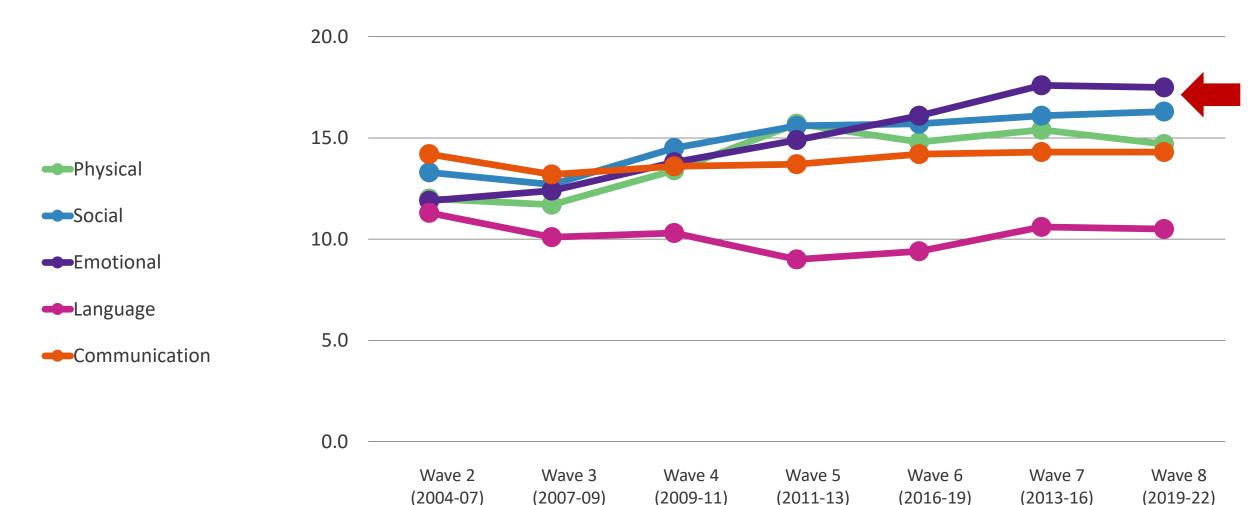






# Scale-level Vulnerability Trends, Wave 2 – Wave 8, Five Scales





# Childhood Social-Emotional Functioning Association with Mental Health Conditions

Vulnerabilities in social and emotional functioning in kindergarten

Increased odds of mental health conditions by age 14

Different patterns of progression for early internalizing & externalizing behaviours



## Wave 8: Summary of Key Findings



Still 1 in 3

Disparity in *Overall*Vulnerability rates
across province remains

Social Competence & Emotional Maturity continue as highest concern

# Wave 8 EDI Data, BC Health Authorities Percentage Overall Vulnerable

Health Authorities	Vulnerability Rates	
Northern Health	37.0	
Fraser Health	Health 33.2	
Vancouver Coastal	32.6	
Vancouver Island	32.7	
Interior Health	30.9	

## BC Overall Vulnerability rate: 32.9%

# Wave 8 EDI Data, BC Health Authorities Percentage Overall Vulnerable & Number Vulnerable

	Vulnerability Rate	Total Valid EDI	No. Vulnerable
Northern Health	37.0	3624	1342
Fraser Health	33.2	15,272	5067
Vancouver Coastal	32.6	7163	2335
Vancouver Island	32.7	6912	2260
Interior Health	30.9	8205	2531

### School Districts in Northern Health Region

There are 11 school districts in the northern region and the overall vulnerability rates range from 24.6% to 72%.

Fort Nelson

Peach River North

Peach River South

Nisga'a

Quesnel

Nechako Lakes

Prince George

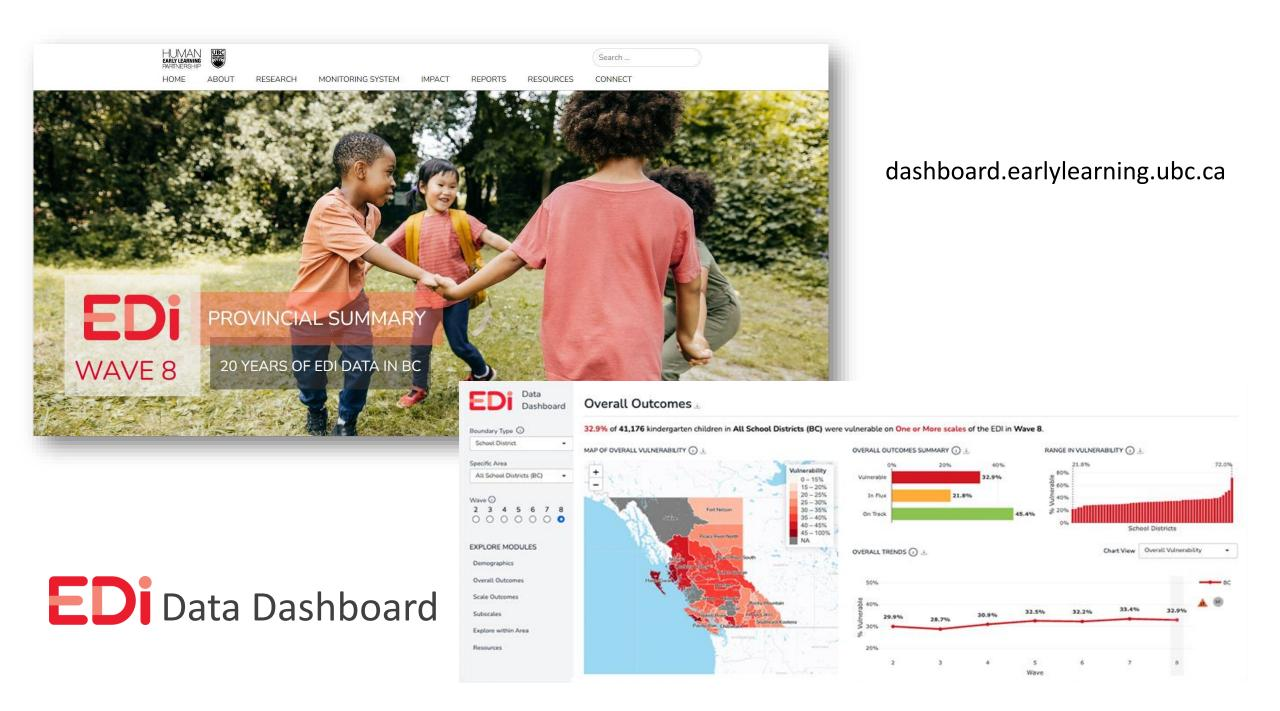
**Coast Mountains** 

Prince Rupert

**Bulkley Valley** 

Haida Gwaii



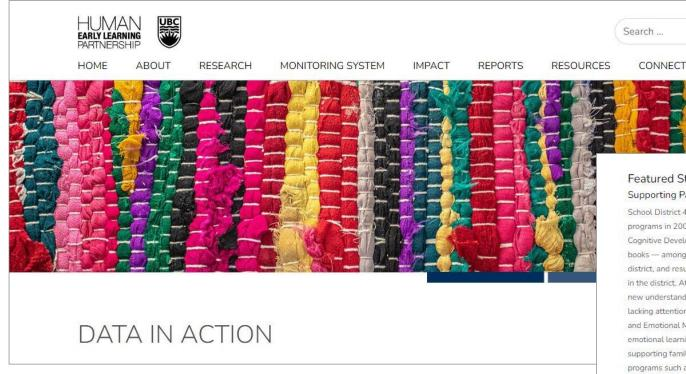






# EDI Impact: 20 Years Of EDI Data

For over 20 years HELP has promoted 'equity from the start', and used evidence to support and improve the health and well-being of children growing up in BC, Canada and beyond.



#### Featured Story from the Field:

#### Supporting Parents Along the Road to Kindergarten (SPARK!)

School District 46 (Sunshine Coast) developed the SPARK! education programs in 2007 to respond to EDI vulnerability in the Language and Cognitive Development scale, resulting in the distribution of over 50,000 books — among other initiatives — in the hands of families across the district, and resulted in a marked decrease in school-level EDI vulnerability in the district. At the same time, the EDI also provided the district with a new understanding of the additional areas of development that were lacking attention and increasing in vulnerability, such as Social Competence and Emotional Maturity. The district began to weave in social and emotional learning (SEL) into the SPARK! program as a means of supporting families, adding important SEL components into parenting programs such as Positive Discipline and Circle of Security. The district also hired two Family Support Navigators to work with families who need additional supports and connections to referrals and other agencies. The EDI has been the driving force behind these initiatives.



### Child Development Monitoring System







CHEQ



**EDi** 



**MDi** 



YDi

Toddler
Development
Instrument

12 - 24 months

Parent & caregiver questionnaire

EARLY EXPERIENCES
& CONTEXTS

Childhood Experiences Questionnaire

Start of Kindergarten

Parent & caregiver questionnaire

EARLY EXPERIENCES
& CONTEXTS

Early
Development
Instrument

Mid-Kindergarten

Teacher questionnaire

SKILLS & COMPETENCES

Middle Years
Development
Instrument

Grades 4 - 8

Student questionnaire

WELL-BEING & ASSETS

Youth
Development
Instrument

Grade 11

Student questionnaire

WELL-BEING & ASSETS





### **MDI Dimensions**

PHYSICAL HEALTH & WELL-BEING

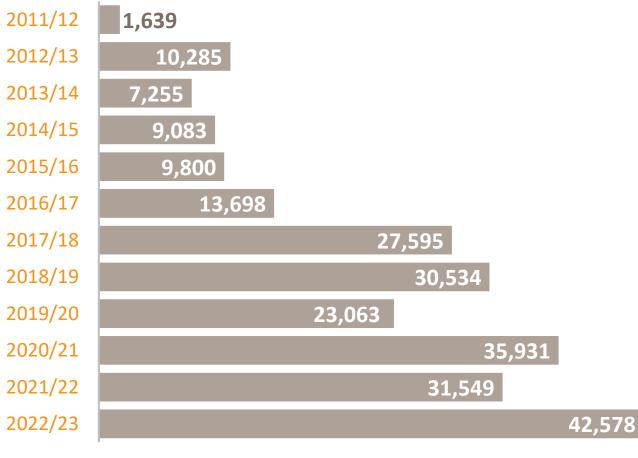
Measures areas of development strongly linked to well-being, health and academic achievement







## MDI Participation 2009/2010 – 2022/2023



**2022/23** Grade 4: 6,765 Grade 5: 12,415 Grade 6: 6,428

Grade 7: 4,901 Grade 8: 12,069

Total overall (all years & grades): 279,469



## The Well-Being Index

Optimism
Self-Esteem
Happiness
Absence of Sadness
General Health

#### **Low Well-Being**

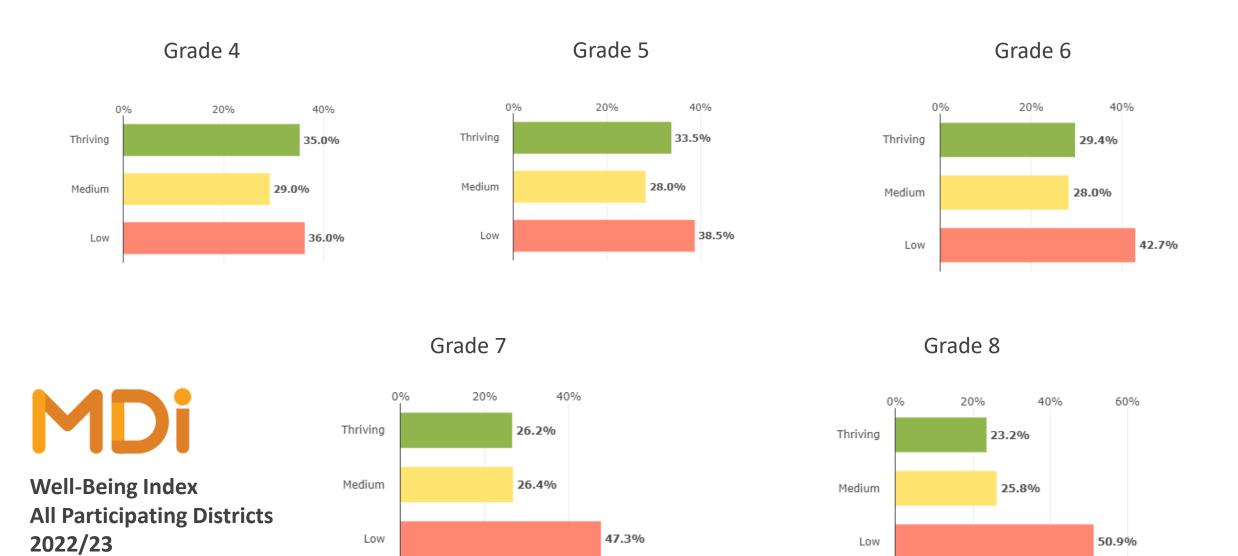
Children who are reporting negative responses on at least 1 measure of well-being.

## Medium to High Well-Being

Children who are reporting no negative responses, and fewer than 4 positive responses.

## High Well-Being (Thriving)

Children who are reporting positive responses on at least 4 of the 5 measures of well-being.



50.9%

Low

Low

## The Assets Index



#### ADULT RELATIONSHIPS

Adults at School
Adults in the Neighbourhood
Adults at Home



#### PEER RELATIONSHIPS

Peer Belonging Friendship Intimacy



# NUTRITION AND SLEEP

Eating Breakfast
Meals with Adults at Home
Frequency of Good Sleep



## OUT-OF-SCHOOL ACTIVITIES

**Organized Activities** 

SCHOOL EXPERIENCES Not Reported Publicly



RESEARCH

Search ... CONNECT



MDI Webinar 2023 recording earlylearning.ubc.ca/mdi-data-trends-webinar/

#### MDI Data Trends & Exploring the New Data Dashboard

Presenters:

Eva Oberle, Associate Professor, UBC and HELP Faculty Member

Maram Alkawaja, PhD Student at HELP

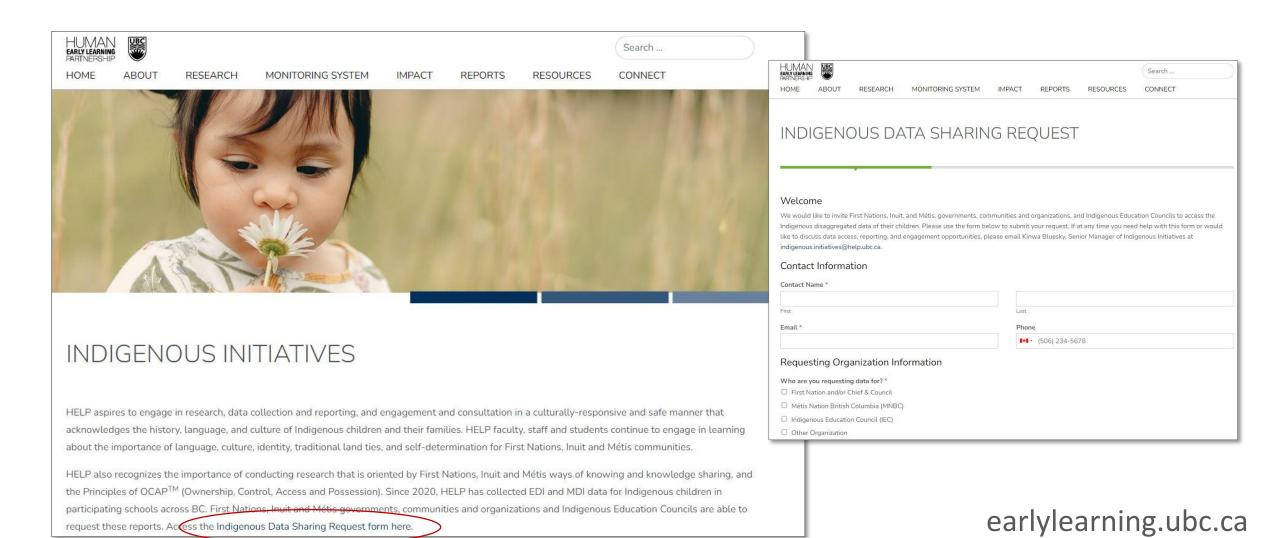
Kate Buium, Senior Knowledge Broker at HELP

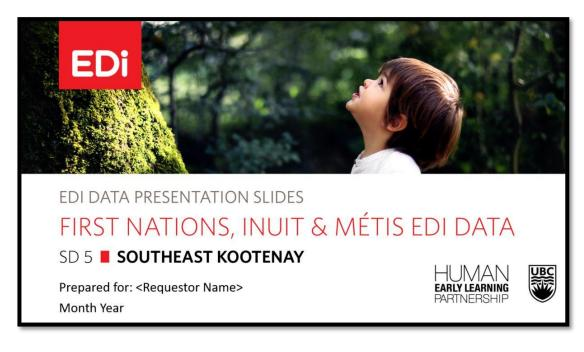
MDI Data Dashboard: mdi.dashboard.earlylearning.ubc.ca





### **HELP Indigenous Initiatives**





**EDI Data Slides** 

#### Indigenous Student Data Reports

MDI & CHEQ Data Reports





#### QUESNEL

THE CHILDHOOD EXPERIENCES QUESTIONNAIRE


SCHOOL DISTRICT REPORT FIRST NATIONS, MÉTIS & INUIT CHEQ DATA

2022





HELP Indigenous Initiatives: Subscribe now for more updates!



#### For more information:

HELP website, **EDI overview**: <a href="https://earlylearning.ubc.ca/monitoring-system/edi/edi-overview/">https://earlylearning.ubc.ca/monitoring-system/edi/edi-overview/</a>

HELP website, **Data in Action**: <a href="https://earlylearning.ubc.ca/impact/data-in-action/">https://earlylearning.ubc.ca/impact/data-in-action/</a>

**EDI Data Dashboard**: <a href="https://dashboard.earlylearning.ubc.ca/">https://dashboard.earlylearning.ubc.ca/</a>

HELP website, MDI overview: <a href="https://earlylearning.ubc.ca/monitoring-system/mdi/mdi-overview/">https://earlylearning.ubc.ca/monitoring-system/mdi/mdi-overview/</a>

MDI Data Dashboard: <a href="https://mdi.dashboard.earlylearning.ubc.ca/">https://mdi.dashboard.earlylearning.ubc.ca/</a>

MDI Webinar recording and slides: <a href="https://earlylearning.ubc.ca/mdi-data-trends-webinar/">https://earlylearning.ubc.ca/mdi-data-trends-webinar/</a>

HELP Website, Indigenous Initiatives: <a href="https://earlylearning.ubc.ca/about/indigenous-initiatives/">https://earlylearning.ubc.ca/about/indigenous-initiatives/</a>

First Call Poverty Report Card 2022: <a href="https://firstcallbc.org/bc-child-poverty-report-card/">https://firstcallbc.org/bc-child-poverty-report-card/</a>



#### **UBC** School of Population and Public Health

Human Early Learning Partnership (HELP)

440 – 2206 East Mall, Vancouver BC V6T 1Z3

604. 822. 1278
earlylearning@ubc.ca
earlylearning.ubc.ca

The UBC Vancouver campus is situated within the traditional, ancestral and unceded territory of the  $x^w m \partial k^w \partial y \partial m$  (Musqueam) People.



@HELP\_UBC



@HumanEarlyLearningPartnership



@HumanEarlyLearning

